

KELVIN EDGE BASE

Mounting Table

EDGE LIGHTING 2700/3200K 300lm CRI90 8W Lamps description

Environment Indoor

Finish White, Chrome, Black, Titanium

Technical description

Adjustable table lamp providing direct light. Aluminium painted or chromed body, with die cast head, joints and forks, and extruded arms. Diffuser in photoengraved polycarbonate and aluminate on the perimeter. Edge Lighting technology light source. Optical switch sensor placed on the head that provide 3-step dimming function and color temperature adjustment at 2700K or 3200K. Power cord length 150 cm. Plug-in power supply with interchangeable plugs.



Without **Emergency**

Switching Optical switch sensor placed on the head

PHYSICAL

Supply Power cord

Aluminum **Construction material**

Weight (kg) 3





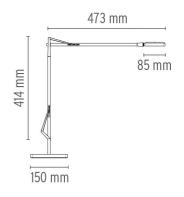
Kelvin Edge Base

designed by Antonio Citterio

Adjustable table lamp providing direct light.

F3452009	White
F3452030	Black
F3452033	Titanium
F3452057	Chrome

DIMENSIONS



CERTIFICATIONS











Kelvin Edge Base . Lamps

EDGE LIGHTING 2700/3200K 300Im CRI90 8W

Lamp wattage:

8 W

Lamp category:

LED

Socket:

Special base

Color temperature (K):

2700/3200 °K

Lamp type:

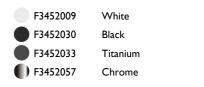
LED



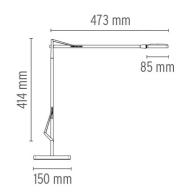
Kelvin Edge Base

designed by Antonio Citterio

Adjustable table lamp providing direct light.



DIMENSIONS



CERTIFICATIONS







